

# **Power Ready Room**





#### an all-inclusive Clinton exclusive

Power up your exam room in no time with a complete exam room that's one of the most affordable in it's class. Clinton's Power Ready Room highlights a dependable power treatment table and our latest in upscale casework along with other essentials to complete the space —all at a sharp package price.

(no model substitutions, your choice of Clinton Fashion Finishes, countertop colors and upholstery colors)

#### PACKAGE INCLUDES:

- 81360 in your choice of upholstery colors
- 8348 Wall Cabinets in your choice of Fashion Finishes
- 8648-022 Base Cabinets in your choice of Fashion Finishes with stainless steel sink and chrome faucet set included (choose right or left location or no sink. If no location is selected, sink will be placed as shown.)
- 48P Postform Top in your choice of color
- 2135 in your choice of upholstery colors
- GS-3000 Single, Stainless Steel,\* Glove Box Holder
- C-40B Premium, Padded, Side Chair in your choice of upholstery colors
- TR-20S 20-Quart, Medium Round, Stainless Steel,\* Waste Receptacle
- \* Not MRI Compatible

### 81360 Open Base Power Table with Adjustable Backrest, Footrest and Stirrups


- Pneumatic backrest is adjustable from either side and raises 80 degrees from flat
- Footrest is adjustable from either side and raises 80 degrees from flat
- Retractable, 2-position, length adjustable stirrups
- Easy-clean, ABS plastic enclosed lift
- Electric power height adjustment with foot control
- Ultra-strong, uni-frame base and top construction
- Heavy duty, all welded, lift mechanism
- Durable gray powder-coated steel frame
- Self-lubricating pivot points
- Smooth 110 volt electric height adjustment
- Power supply and motor meets UL 60601-1 and CAN/CSA C22.2 601.1
- Hands-free low voltage foot control
- Easy service, self contained, electrical components
- Seamless, rounded corner, upholstered top
- 2" ultra-firm padding
- Low height may help achieve ADA tax credit
- Customize with options
- Made in the USA by Clinton Industries
- 500 lbs. (227 kg) load capacity under normal use



#### 81360 SPECIFICATIONS

Overall	76" L x	27" W x 18–35" H
Backrest	38" L x	27" W
Footrest	13" L x	19" W

# Prop 65 Warning





#### 8348 Wall Cabinet

- Wall cabinet with 3 doors and 1 adjustable shelf
- Durable, easy-clean, thermofoil surfaces
- No front facing seams
- Unit is pre-assembled to save installation time
- Cabinet easily mounts with hook and rail mounting system
- Fully adjustable, concealed, soft-close hinges
- Smart looking, easy-clean, satin chrome pulls
- Choose from 5 contemporary finishes

#### 8648-022 Base Cabinet

- Base cabinet with 3 doors, 2 drawers and 2 adjustable shelves
- Stainless steel sink and chrome faucet set( position left or right
- Easy-clean, thermofoil surfaces
- No front facing seams
- Units are pre-assembled to save installation time
- Fully adjustable, soft-close hinges
- Smooth glide, drawers with one-piece metal sides hold up to 75 lbs.
- Smart looking, easy-clean, satin chrome pulls
- Choose from 5 contemporary finishes

8348 SPECIFICATIONS 48" W x 12" D x 24" H 8648 SPECIFICATIONS

Chestnut Hill







#### Prop 65 Warning

1 WARNING: This product can expose you to chemicals, including chromium, which is known to the State of California to cause cancer or reproductive toxicity. For more information go to www.P65Warnings.ca.gov. 48" W x 18" D x 35" H **Finishes** 

48P Postform laminate countertop

Postform laminate countertops offer a distinctive one-piece countertop that eliminates the seam between countertop surface, backsplash and front edge.

Twilight

A stainless steel sink and chrome, wing lever faucet is standard with all postform countertops. The faucet is 14.5" high with a 3" radius.

Sink may be positioned on the left or right, or center on a 72" cabinet. Please specify when ordering base cabinet and top.

Model includes sink and faucet. All models with postform countertops without sinks are special order.

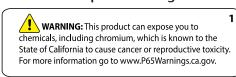
**Postform Colors** 

**SPECIFICATIONS** 

48P-48"L x 19"D X .75"H

Backsplash — 3"

#### Prop 65 Warning



White Carerra



Black Alicante

Metropolis Gray

Arctic White

# 2135 Black Base, 5-Leg, Pneumatic Stool

- One-piece, American-made, Black, nylon base
- Full size diameter top and base for comfort and stability
- 5-leg design for greater stability
- Firm polyfoam padding
- 4" thick seat for extra comfort
- 2.5" dual wheel casters
- Single lever, pneumatic height adjustment
- All seats have 3/4" thick solid plywood base
- Premium, stain-resistant, woven, knit-backed, vinyl upholstery
- Knock-down design saves on shipping
- Easy, no tools required assembly
- 250 lbs. load capacity under normal use SPECIFICATIONS

Seat Diameter	16"
Base Diameter	24"
Height Range	19"–24"



#### Prop 65 Warning

**WARNING:** This product can expose you to chemicals, including diisononyl phthalate (DINP), which is known to the State of California to cause cancer. For more information go to www.P65Warnings.ca.gov.

#### GS-3000 Single, Stainless Steel,\* Glove Box Holder

- Stainless steel construction
- Open design allows for easy glove identification
- All units mount horizontal or vertical
- Mounting hardware included
- Universal size fits most glove boxes

\*Clinton stainless steel items are not M.R.I. compatible.

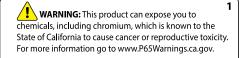
SPECIFICATIONS

10" L x 3.75" D x 5.5" H



Shown in the horizontal position

#### Prop 65 Warning



#### C-40 Premium, Padded, Black Frame Side Chair Without Arms

- Black powder coated frame finish
- Heavy duty 1-1/2" diameter legs
- Solid plywood seat and back
- Wall saver guard
- 2" thick, firm foam padded seat and back
- Contoured seat and back
- Adjustable leg levellers
- Premium, knit-backed upholstery
- 300 lbs. load capacity under normal use



Seat	18" W x 18" D
Seat Height	18"



# Prop 65 Warning

WARNING: This product can expose you to chemicals including 1, 3-Butadiene which is known to the State of California to cause cancer and reproductive harm. For more information go to: www.P65Warning.ca.gov.



- All stainless steel outer shell and lid
- Step-on foot pedal operated lid
- One-piece, plastic base keeps metal from contact with floor surface
- Chrome Handle make moving and cleaning easy
- 2 warning labels included
- 20 L capacity (21.13 quartss)

\*Stainlees steel waste receptales are not MRI compatible

SPECIFICATIONS





#### Prop 65 Warning

1 WARNING: This product can expose you to chemicals, including chromium, which is known to the State of California to cause cancer or reproductive toxicity. For more information go to www.P65Warnings.ca.gov.